

iPigeon

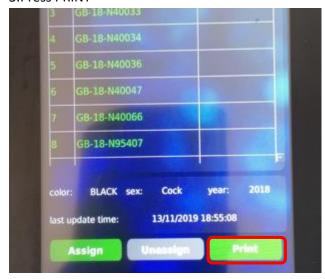
Printing a Ring Assignment List

Your Club and/or Union's rules may require you to print out a list of Assigned Pigeons, from time to time. To do this, connect the Timer and Printer to the Base Station (in the same way that you would organise basketing and strike-off activities) and then perform the following steps:-

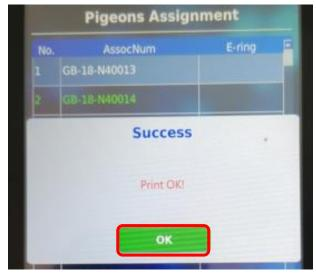
1.Press CLUB MANAGER



3.Press PRINT



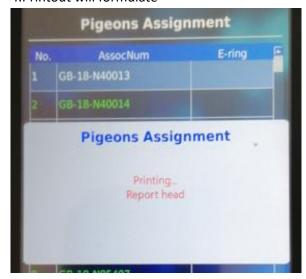
5.Press OK



2.Press RING ASSIGNMENT



4. Printout will formulate



6.Resulting printout

